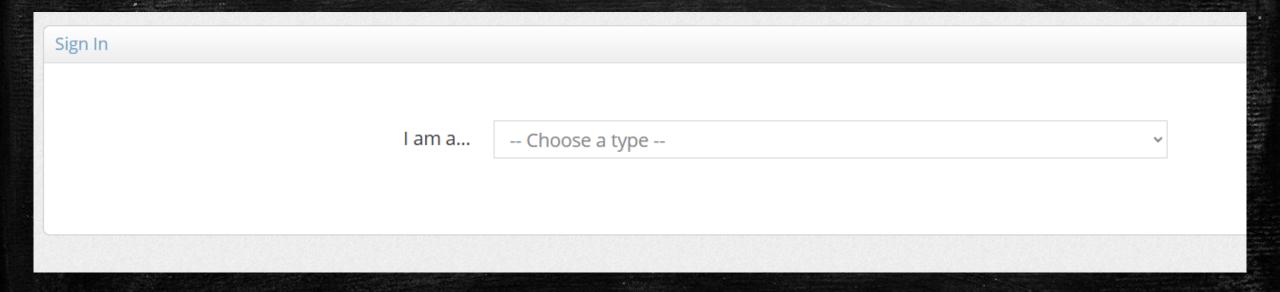
# How To Enter Your Item in the San Diego County Fair

San Diego County Fair Entry Tutorial

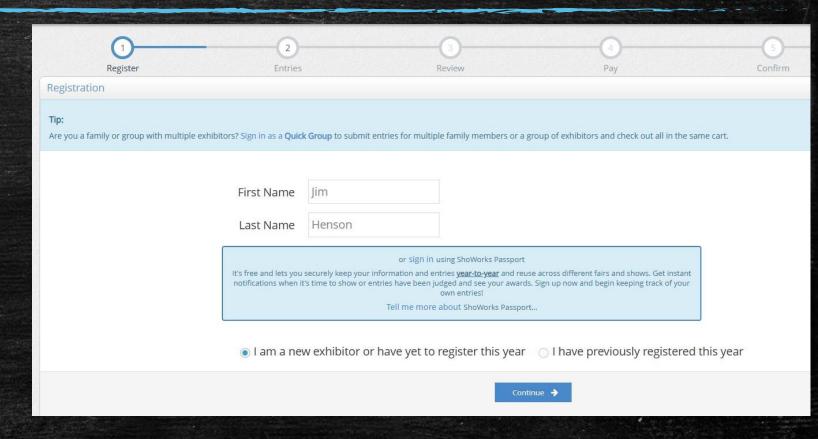
# Registration

- Click the Sign In link in the top right-hand corner of the screen.
- Choose Exhibitor

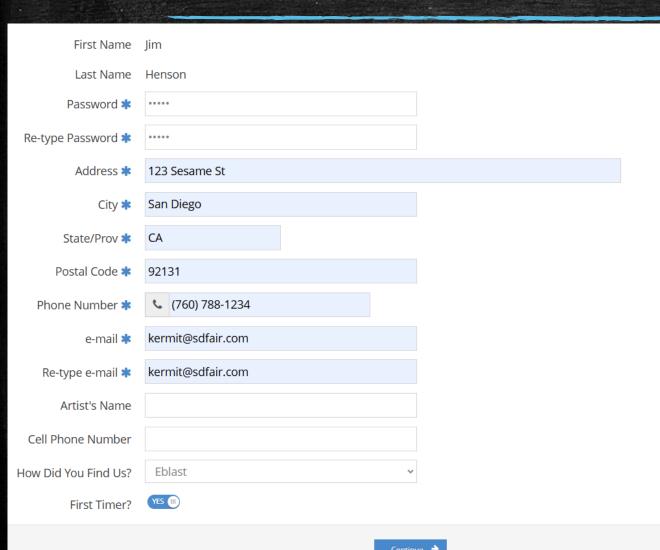


## Registration Continued

You will need to register every year- ShoWorks does not carry information over from last year.



# Registration Continued

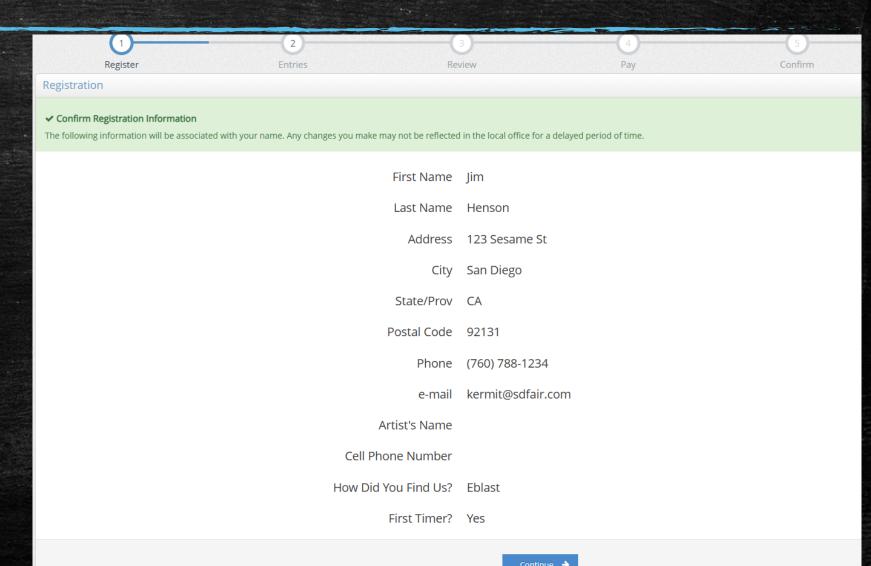


Register, using the exhibitor's information.

Anything with a blue asterisk is required.

## Registration Continued

Confirm your information and click Continue.



#### Entries



Choose your department and division. Refer to the entry materials for each department for a list of all divisions and classes.

#### **Entries Continued**

<b>⊘</b> 2	3	4	5	6
Register Entri	es Review	Pay	Confirm	Finish
Entries				
Special Instructions:				
Images for upload must be in one of t	the supported file types: JPG,	GIF, BMP, PNG or TIF. JPG is preferr	ed. Files must be less th	nan 7MB in size.
Upload attachments needed				
You have chosen a type of entry that requires you to upload file(	s). After you have checked out (submitted your en	tries), you will be given a chance to 'Upload' (send) your files	all at once.	
* required  Department	Exhibition of Fine Art		v	
Division	1001 2-Dimensional		<b>~</b>	
Class *	008 : Oil - Representational, Peop	le	~	
Title *	Mona Lisa Smiled			
Dim.LxWxH (Inches) *	21x30			
Sale Price or NFS *	1,000,000,010			
Materials/ Methods *	Oil on canvas			
Waterials/ Wethous	Oil Oil Carivas			
Subject Matter 🛊	Some Italian lady			
	The state of the s	AND		

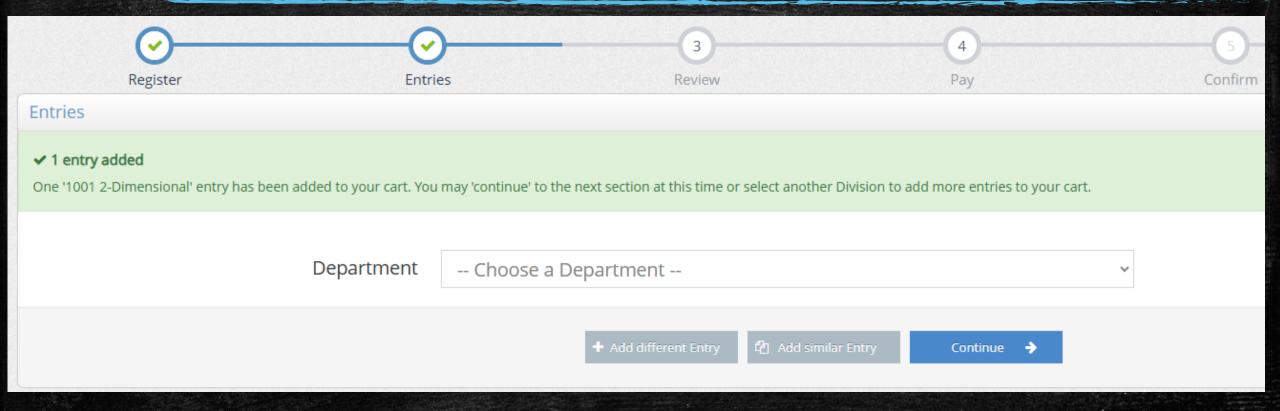
Choose the appropriate class and complete all required fields of the form.

Pay attention to any special instructions at the top (yellow bar).

If your work is not for sale, type NFS for Sale Price.

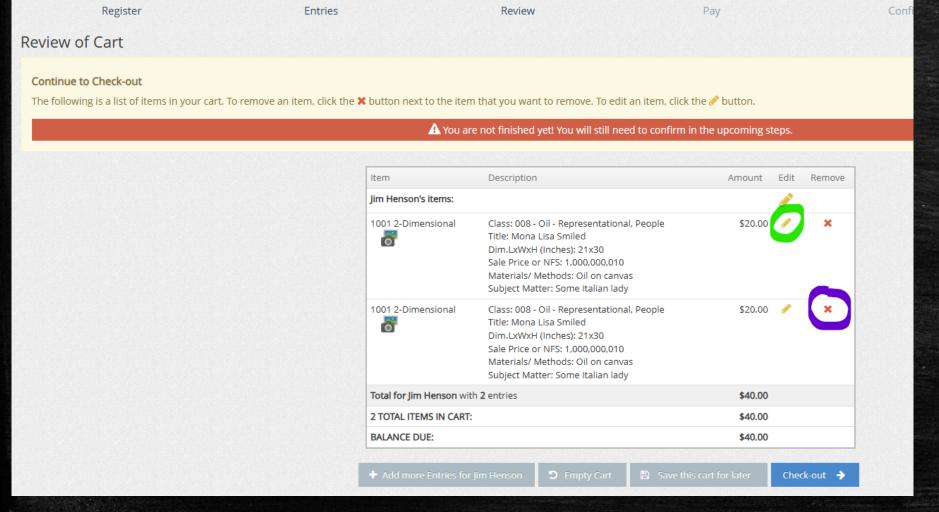
Click Add Entry to Cart.

#### **Entries Continued**



From here, you can add more entries (Add Entry) or click Continue to finish registration.

#### Review Your Entries



If you need to edit an entry, click on the pencil icon (green circle).

If you need to delete an entry, click on the red X icon (purple circle).

You can also add more entries, empty the cart, or save it for later.

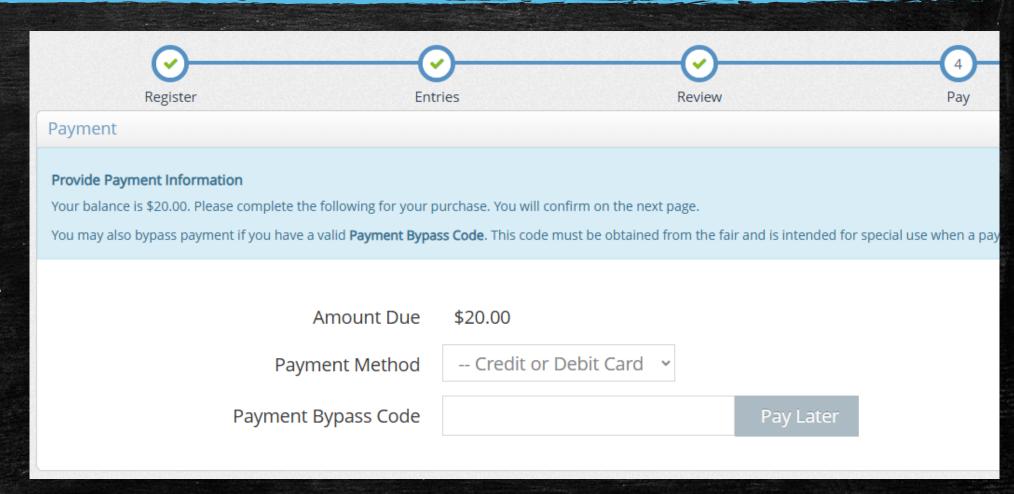
When you're ready, click Check-out.

#### Payment

Payment is due at the time of registration.

The Fair cannot accept checks.

Entry fees are nonrefundable.



#### Payment Continued

A You have one more step remaining. Your items will NOT be added until you type 'YES' in the box below and click 'Submit'.

Item	Description	Amount
Jim Henson's items:		
1001 2-Dimensional	Class: 008 - Oil - Representational, People Title: Mona Lisa Smiled Dim.LxWxH (Inches): 21x30 Sale Price or NFS: 1,000,000,010 Materials/ Methods: Oil on canvas Subject Matter: Some Italian lady	\$20.00
Total for Jim Henson w	ith 1 entries	\$20.00
1 TOTAL ITEMS IN CART	г:	\$20.00
BALANCE DUE:		\$20.00



The Exhibitor agrees to defend, indemnify and hold harmless the Fair, the county and the State of California from and against any liability, claim, loss or expense (including reasonable attorneys' fees) arising out of any injury or damage which is caused by, arises from or is in any way connected with participation in this program or event, excepting only that caused by the sole active negligence of the Fair. The Fair management shall not be responsible for accidents or losses that may occur to any of the exhibitors or exhibits at the Fair. The exhibitor (or parent or guardian of a minor) is responsible for any injury or damage resulting from the exhibitor's participation in the program or event. This includes any injury to others or to the exhibitor or to the exhibitor's property.

I certify that I own these entries. I certify I have read the Local, State & Department Rules. I certify that these entries comply with Local, State & Department Rules. I acknowledge that I enter at my own risk and that these entries do not violate copyright or trademark laws. I certify that I have read the statement listed above.

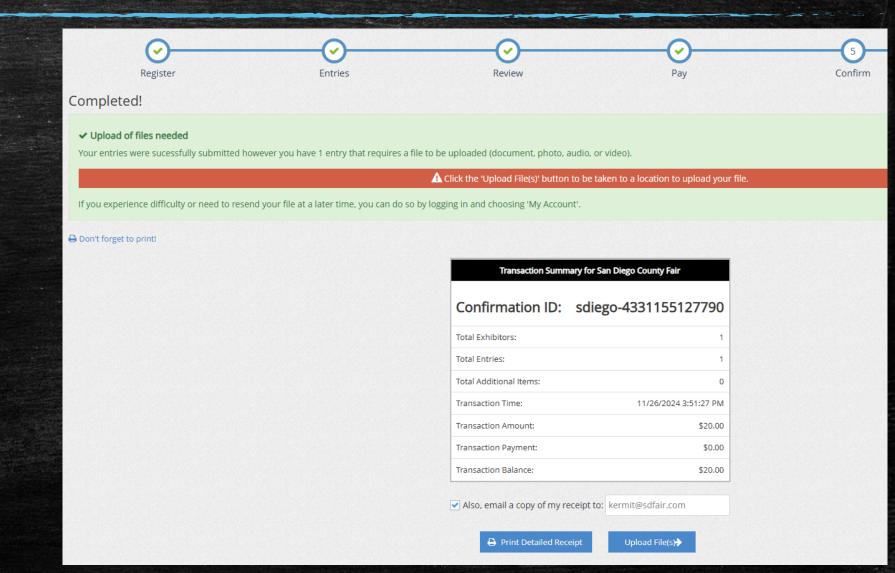


Please read the confirmation statement and type YES in the box at the bottom of the page.

#### Payment Continued

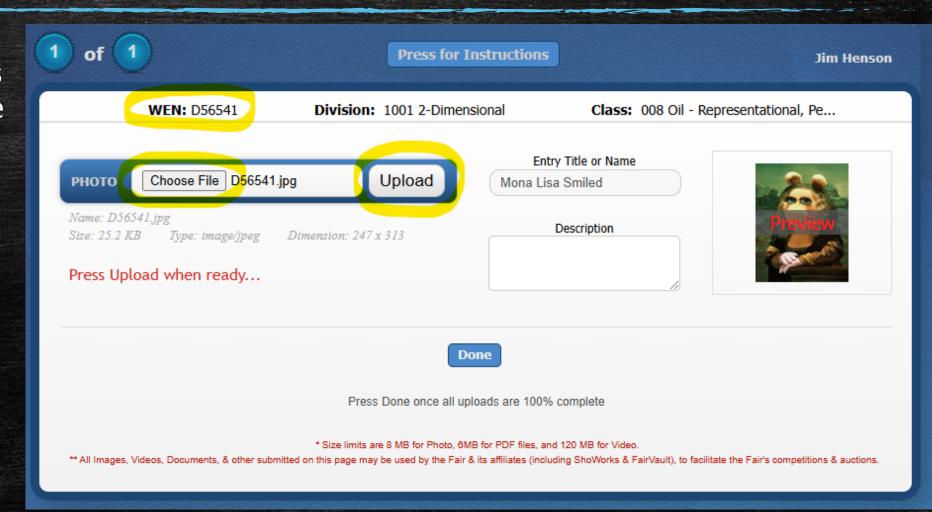
This is your receipt, which can also be emailed to you.

From here, you can print a detailed receipt or start uploading files (if necessary for your division).



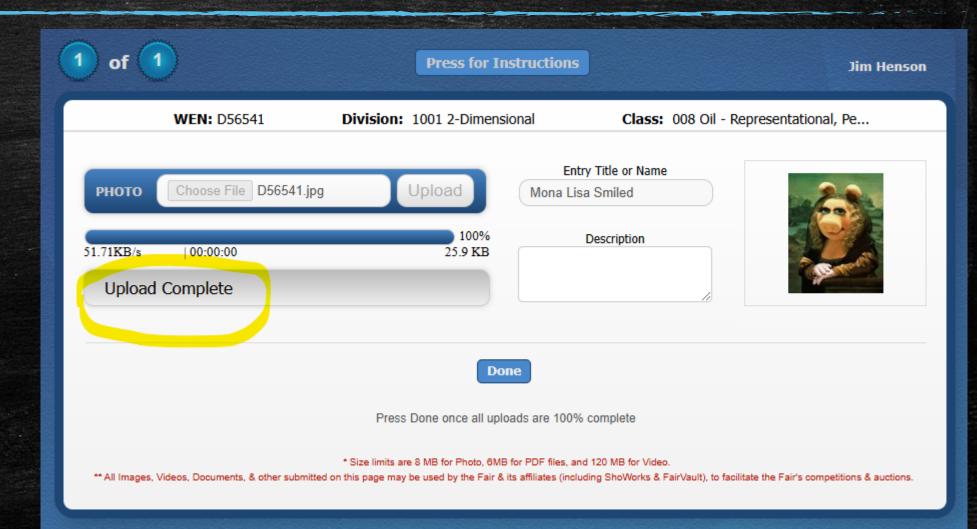
# Uploading Photos- For Fine Art, Design in Wood, and Photography

- Make sure the photo's file name matches the WEN number it corresponds with.
- Click Choose File and select the file.
- Click Upload.



# Uploading Photos Continued

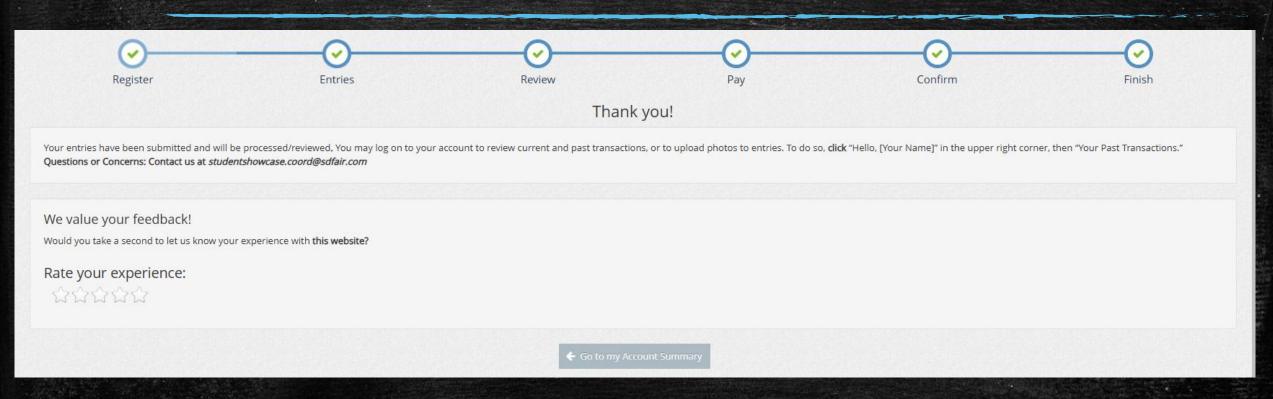
- Make sure it says Upload Complete.
- Confirm the correct photo is attached to the entry.



# Uploading Photos Continued

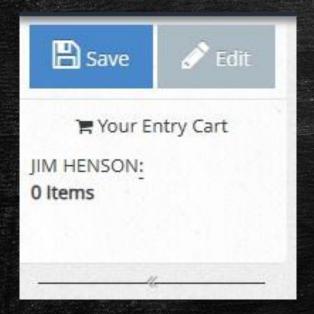
- Continue this process for all entries.
- You can come back and complete this step later, but it MUST be completed before the upload deadline. See entry materials for dates.

#### Finished!



Once you finish, you will see a confirmation screen.

## Coming Back Later?

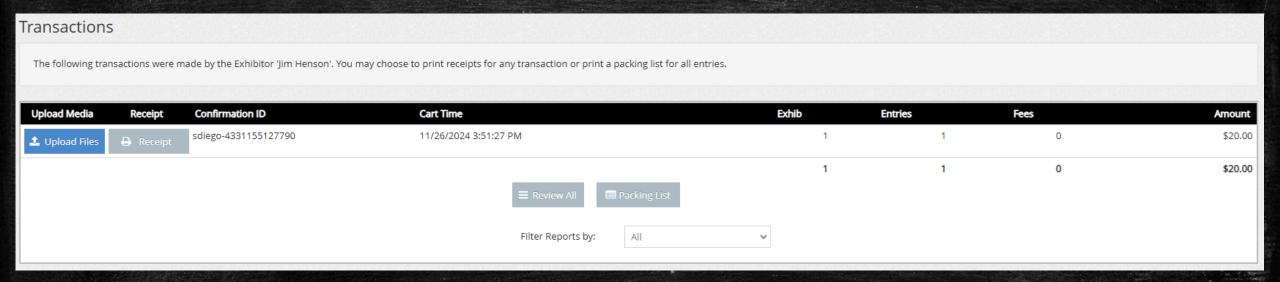


In the upper left corner, you will see your cart.



In the upper right corner, you can access your profile or past transactions.

#### Past Transactions



In the Your Past Transactions section, you can upload files, access receipts, and print a packing list.

# Need more help?

Contact the Entry Office

Office hours: Monday-Friday 10:00-4:00

entry@sdfair.com

(858) 792-4207